
london concealed dual outlet shower valve

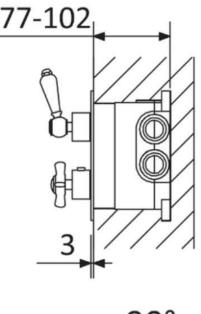


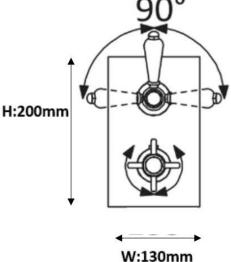
including easybox installation

The London collection draws inspiration from the Edwardian era, blending the grandeur of Victorian design with the simplicity of Art Deco. The ceramic indices and levers feature a subtle cream crackle glaze, hand-finished in Staffordshire—a region known for skilled ceramics craftsmen. Combining traditional materials like brass and ceramic with modern innovations, the collection features the EasyBox system for hassle-free installation. Crafted in lead free brass, it reflects a commitment to efficiency, design, and sustainable production.

Material Finish Min. pressure solid brass chrome, nickel 1 bar

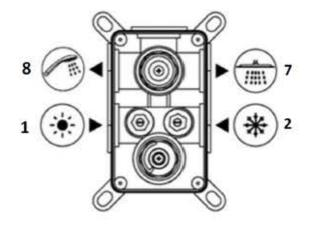








including easybox installation



technical data

- 1. hot feed 3/4"
- 2. cold feed 3/4"
- 3. easy box
- 4. plaster guard & spirit level
- 5. thermostatic cartridge
- 6. diverter cartridge
- 7. outlet 1
- 8. outlet 2

